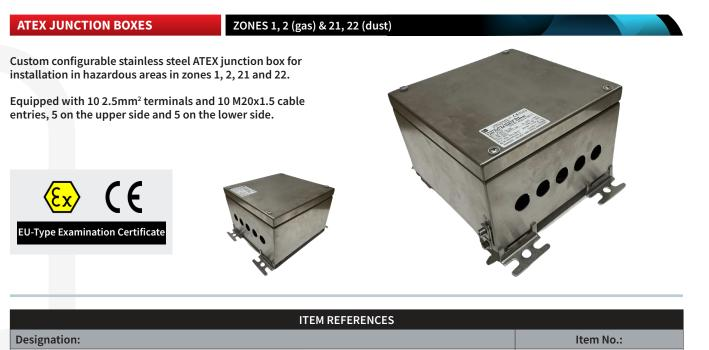
STAINLESS STEEL JUNCTION BOX - 30 TERMINALS / 10 ENTRIES

Zones 1, 2, 21, 22

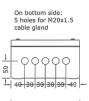
Full catalogue available on our website: www.inpratex.com

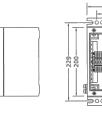
5A0901



A21-E4-02012+30T2,5+10M20

TECHNICAL SPECIFICATIONS	
II 2G Ex eb IIC T6 Gb II 2D Ex tb IIIC T80°C Db	
EU-Type Examination Certificate	
-20°C to +55°C	
Stainless steel 316 L	
200x200x121 mm	
Screwed lid	
30 x 2,5mm ²	
External	
IP66	
Wall mounting brackets	
10xM20 (cable glands / plugs not included)	









Dec gio

500